E-mail: adminoffice@manor-junior.hants.sch.uk Website: www.manorjunior.com



Telephone: 01252 544072

AND RESOURCED PROVISION FOR

Fernhill Road, Farnborough

Hampshire, GU14 9DX

HEARING IMPAIRED CHILDREN

Headteacher: Mrs C Findlay

17th January 2025

Dear Parents and Carers

We are writing to you with information about our spelling scheme Spelling Shed and how you can support us with spelling at home.

Why use the Spelling Shed?

Spelling is an essential skill for success in all areas of the curriculum and important for communication in everyday life. Spelling Shed is a research-based scheme and is constructed on the principle that pupils learn best when they are taught about the patterns and rules of spelling and transfer this knowledge whenever they write. The scheme helps children to practise spelling through a sequence of weekly teacher-led lessons and interactive, online game activities at home.

What is Spelling Shed?

'Spelling Shed' is designed to help children improve their spelling skills using a multi-layered approach: phonological (sounds in a word), orthographic (patterns), etymological (early origins of the word) and morphological (how meaning of a word influences its spelling) knowledge. Repeated practice, short-term retrieval and small-step goal achievement are key to spelling improvement.

How does Spelling Shed work?

The games give four different degrees of support in the form of difficulty modes: easy, medium, hard and extreme. Higher levels allow a higher score to be achieved, but children can practise as much as they like on lower levels before trying to gain higher ones. Your child's teacher will set lists of words as assignments and will monitor their progress via the system. Your child should practise these words using the assignments.

Children will come home with their individual log-in details in the front of their Reading Records and will be introduced to the online provision in-class next week. Once your child has their login information, they can access the online games via https://play.edshed.com/en-gb/login. More information can be found in the Parent Guide attached.

Thank you for your support in working with us as we work to establish this.

Yours sincerely

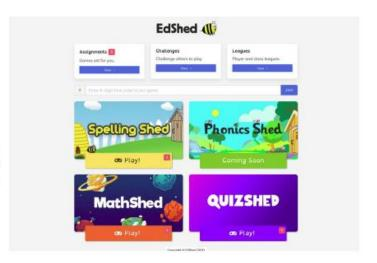
Miss L Henderson Writing Lead

Parent Guide

https://play.edshed.com/en-gb/login

Log in using the username and password or scannable QR code and it will take you to this screen.

The pink notification boxes indicate how many assignments have been set by the teacher and on which game. If you click on the assignments box at the top of the menu, you can see all of the assignments together.



To get to the Spelling Shed games, click on Spelling Shed and you will see a screen that looks like this.

This screen shows the assignments that have been set by the teacher. The assignments link to games that include the words that need to be learnt or practiced. The icons or badges on the assignments show different achievement levels and are an incentive for the children to play more and aim for the top level. They are also a quick way for teachers to see how well they can spell the words in the lists.



When you click on an assignment, you will see three game options that look like this.

When completing an assignment, you must use one of the first two game options, Playing the bonus games will not contribute towards the set assignment.



Play

When you click 'Play', four difficulty options will appear.

Easy - You will be shown the word as well as hearing it and you will only see the letters you need to spell it.

Medium - You can listen to the word and you will only have the letters you need.

Hard - You can listen to the word but you will have a few extra letters added Extreme - You will hear the word and you have a full keyboard of letters



These levels of difficulty apply to solo and hive games. Games completed on easier levels will give the player a lower score and lower ranking. The teacher will be able to see which levels have been chosen for each game.

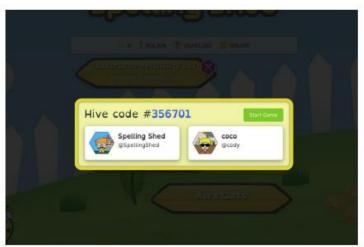
This is what the game looks like on the Extreme level.

The word can be typed using a keyboard or clicked with a mouse and you can use the 'enter' key or the green tick to submit the word. If you are using the game on a tablet, the letters can be tapped and the green tick used to submit the word.



Hive Games

Hive games are a multiplayer version of the spelling game above. You can invite friends or classmates to play against you using the number that appears when you start a Hive game. Playing Hive games will also contribute to set assignments. This is what the screen will look like when you start a Hive game, there is no limit to how many people can join but you have to give them the joining code to be able to participate.

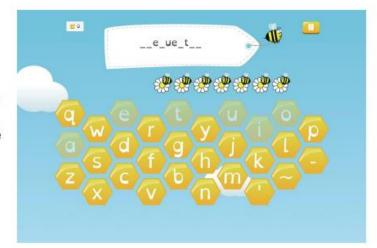


Alternatively, you can join a friend's Hive game by clicking the menu button in the top left corner and clicking 'Join Hive Game'. Enter the Code and click done and you should automatically join.



Bonus Games

Beekeeper is a Hangman-style game where you have to guess the letters of a word before you lose all of the bees. The less wrong letters you choose, the more bees you save.



In the Missing word game, you have to select the correct word to fill in the gap in the sentence.

The Easy level gives you two word options, Medium gives you four word options, Hard gives you letter options to spell the word and Extreme gives you a full keyboard.



Buzz Words

The Buzz words game gives you a random selection of letters and you have to spell as many different words as you can within the time limit. There are two different levels for this game. On the easy level, you can use any of the letters given to spell a word in any order whereas the Hard level only lets you create words using letters that are next to each other.



Scoring and Honey Pots

When playing any of the spelling Shed games, a score and honey pots will be awarded depending how well you have done.

The score you build will add to different spelling shed leagues meaning each child can compete with each other in a class, different classes can compete with each other in a school and each school competes against other schools in the world leagues. The leagues can be seen by clicking the menu button on the top left of the screen.



Honey pots can be used to buy clothes, accessories and backgrounds for your avatar. Teachers are able to add or remove honey pots for each user. Some teachers use Honey Pots as rewards for good behaviour in the classroom.